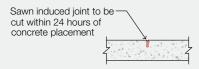
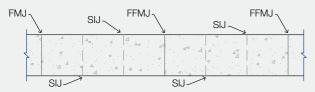
Recommended Joint Details

Sawn induced joint (SIJ)



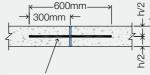
Saw cut to minimum of 1/3 slab depth or 50mm. Appropriate sealant should be used to fill and protect the joint.

Long strip construction joint layout



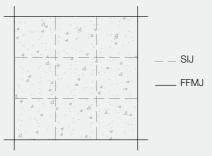
Re-entrant corners and columns should be isolated from the slab.

Formed free movement joint (FFMJ)



R16 @ 400mm c/c debonded dowel joint. Compressible material to one side of dowel bar.

Flood pour joint layout



Warranty

A comprehensive warranty is available on request which warrants the performance of CEMEX Advanced Flooring when placed in accordance with the recommendations and joint details in this brochure and is not subjected to loads in excess of the design assumptions.

Health and Safety

Contact with concrete may cause irritation, dermatitis or severe alkali burns. There is a serious risk of damage to the eyes. Wear suitable waterproof protective clothing, gloves and eye/face protection. In case of contact with eyes, rinse immediately with plenty of clean water and seek medical advice. After contact with skin, wash immediately with plenty of clean water. Keep out of reach of children. Contains Chromium (VI), may cause allergic reaction. For a detailed datasheet please visit the health and safety section of our website: www.cemex.co.uk

Sustainability Commitment

As a company, CEMEX UK embraces the challenges of sustainable development, striving to be socially, economically and environmentally responsible in everything

CEMEX UK Operations Ltd, CEMEX House, Evreux Way, Rugby, Warwickshire CV21 2DT Tel: 0800 667 827 Email: qb-enquiries@cemex.com www.cemex.co.uk



Propex Concrete Systems Ltd Propex House, 9 Royal Court Basil Close, Chesterfield, Derbyshire S41 7SI 01246 564200 www.propexglobal.com

we do to safeguard the needs of future generations. CEMEX Readymix use efficient automated batching systems reducing waste water discharge. Other similar systems are in place for stone washing and aggregate reclaim and finally during production operations water is extracted at many of the plants.

CEMEX

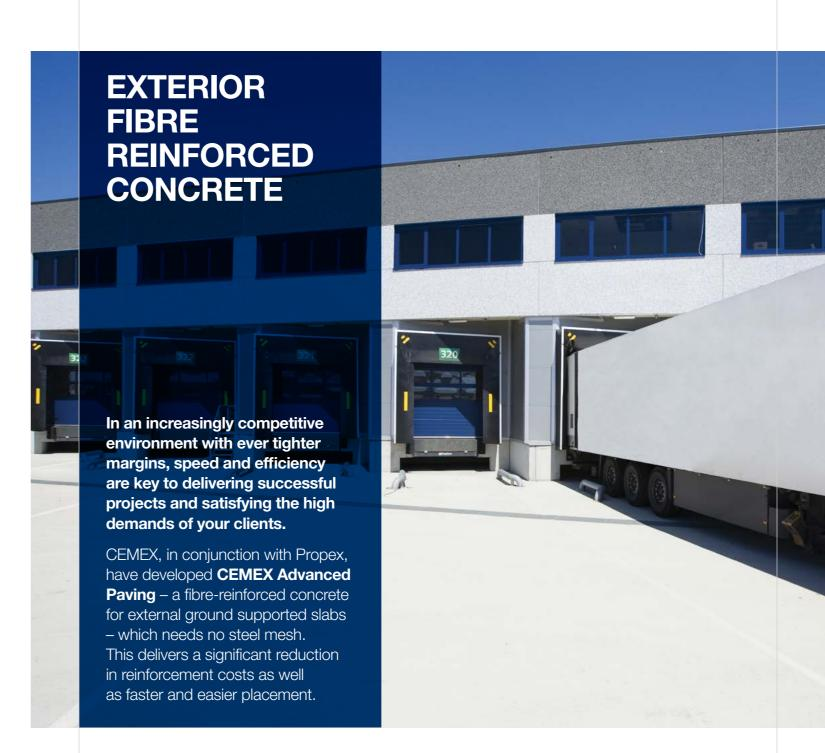
CEMEX is the world's leading supplier of readymix concrete and has an international reputation for innovative concrete solutions. CEMEX Readymix produces a full range of mixes designed for specific applications in the commercial, industrial and civil sectors. These include fibre concretes and Evolution,™ a range of self-compacting concretes with free-flowing and self-levelling characteristics.

Propex

Propex is the worldwide leader in fibre reinforcement solutions. Propex set the standard for performance, value and reliability in concrete reinforcement fibres. They offer a complete line of fibre solutions including Fibermesh micro synthetic fibres, Novomesh blended fibres, Enduro macro synthetic fibres and Novocon steel fibres.











CEMEX, the world leader in readymix concrete, have joined forces with Propex, specialists in fibre reinforced concrete. The result is **CEMEX Advanced Paving** – a carefully selected combination of fibre reinforcement, combined with an expert mix design – which provides a unique mesh-free concrete, designed specifically to meet the demands of external ground supported slabs.

CEMEX Advanced Paving is manufactured in closely controlled, quality-assured readymix plants throughout the UK and is readily available from all of CEMEX's 240 plants. The product is delivered in traditional readymix concrete delivery vehicles and requires no special handling when it arrives on sites.

Applications

CEMEX Advanced Paving can be used in a wide variety of demanding applications:

- External ground supported slabs (pavements, yards and hard standing
- Farm yards and roadways
- » Car narks
- » Domestic driveways

Key features and benefits

- Concrete and reinforcement is placed in one application
- Concrete is supplied with the exact amount of reinforcement that is required (no wastage)
- » Reduces the need to store, cut, place and fix steel reinforcing mesh on site
- Can show an overall cost saving compared to traditionally placed concrete

Technical Data

CEMEX Advanced Paving can be specified and installed based upon the following load and construction recommendations:

Solution	Slab Thickness (mm)	Maximum Loading	Maximum Joint Spacing (m)	
CEMEX Advanced Paving 150	150	HGV / Light Usage	6	
CEMEX Advanced Paving 175	175	Medium Usage / Heavy Usage	6	
CEMEX Advanced Paving 200	200	HGV / Standing Trailers	6	

Design assumptions;

- » Recommend joint layout and detailing as detailed overleaf.
- » Minimum sub base CBR 5%.
- » For loadings outside parameters shown above please contact us for further guidance.

Installation

CEMEX Advanced Paving can be placed using conventional placing techniques such as direct discharge, skip or pump and there are no special handling requirements.

In order to achieve the best performance from CEMEX Advanced Paving it is essential to ensure that the concrete is fully compacted and properly cured immediately after the concrete is placed and finished. It is strongly recommended that a curing membrane is applied to the concrete to prevent any moisture loss from the concrete to ensure that the concrete reaches its full potential.

Cost savings

Using CEMEX Advanced Paving can lead to significant reductions in reinforcement costs in addition to the savings associated with faster and easier placement. The table below indicates typical savings compared to a range of traditional mesh solutions.

	Mesh Type			
Solution	A142	A193	A252	A393
CEMEX Advanced Paving 150	5%	7%	12%	20%
CEMEX Advanced Paving 175	3%	5%	9%	14%
CEMEX Advanced Paving 200	1%	3%	6%	10%

Cost Comparison Table – typical savings on reinforcement compared to traditional mesh solutions







- 1. Driveway
- 2. Dock yards
- 3. Roadways